1000 Trees, Shanghai, China

LIGHT ARCHITECTURE

8 Shepherdess Walk London, N1 7LB United Kingdom

T +44 (0)20 7067 4700

Co-lab Shibuya Cast 23–21, Shibuya 1-Chome Tokyo 150-0002 Japan

T+81 (0)3 3400 8855

info@smlightarchitecture.com press@smlightarchitecture.com



A design that began with the lit experience of a single 'tree', the undulating landscape of the two interlinked 'mountains' takes shape in a softly pixelated array of hundreds of glowing trees, planters and ripple textured columns, gently animated to create the sensation of clouds moving over a moonlit forest.

CLIENT

Tian An China

ARCHITECT

Heatherwick Studio

EXEC. LIGHTING DESIGNER

LEOX

DATE

2013-Ongoing

EXEC. LANDSCAPE ARCHITECT

ARUHITEU


Urbis


PROJECT TEAM


Keith Bradshaw, Clementine Fletcher-Smith, Ewan Parsons

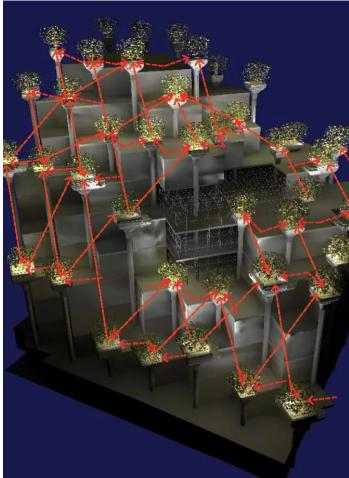













Much like an actual mountain, the tree types appear in horizontally bands that reflect their altitude. It quickly became apparent that due to these banded shifts in leaf shape, size and texture, a combination of uplighting and cross lighting from other planters would be required to successfully reveal the forms. Achieving this while avoiding glare to the multiple terraces and viewpoints required a full three-dimensional focus plot for the entire site











In complete contrast, the south facade cuts into the heart of the mountain revealing a matrix of glowing panels featuring urban art and brand advertising.